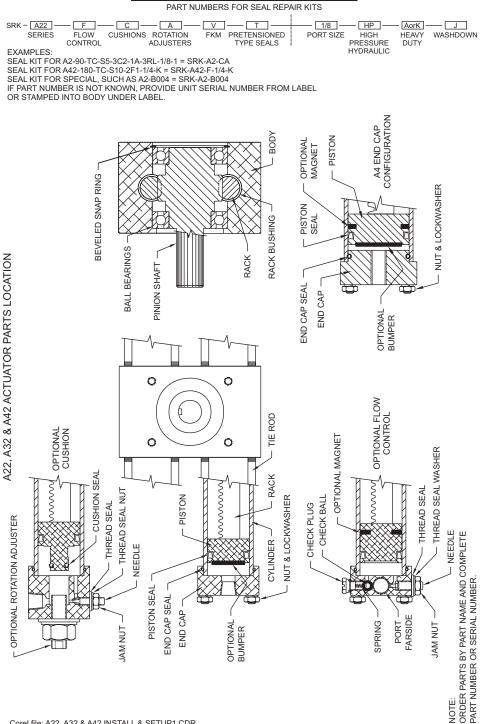
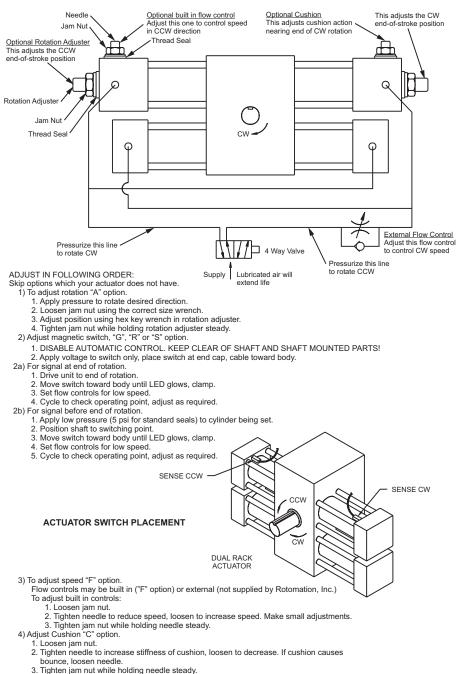
SEAL REPAIR KITS AND SEAL OPTIONS



# R)OTOMATION

11 Sunshine Blvd, Ormond Beach, Fl. 32174 Phone: 386/676-6377 Fax: 386/676-6379 Email: sales@rotomation.com Website: www.rotomation.com

#### A22, A32 & A42 ROTARY ACTUATOR INSTALLATION AND SETUP



## SWITCH LEADS

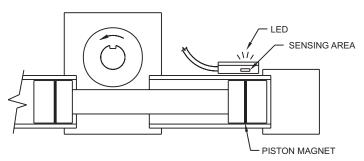
Standard Lead	OPTION GL, RL, SL	LEAD 9', end stripped
Connection option	GC, RC, SC	6" pigtail with male connector

## **EXTENSION CABLES (PURCHASE SEPARATELY)**

PART NUMBER	DESCRIPTION
CC2	2 m cable, female connector one end, stripped other end.
CC5	5 m cable, female connector one end, stripped other end.

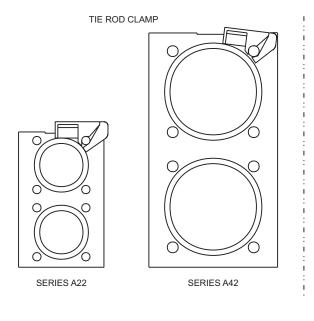
#### - KEEP MAGNETIC MATERIAL AWAY -

### SENSING



APPROACHING PISTON MAGNET ACTIVATES SENSOR, OPERATES SWITCH AND LED. PLACE SWITCH AS CLOSE AS POSSIBLE TO END CAP FOR CORRECT OPERATING POSITION.

## SWITCH MOUNTING



#### TIGHTEN STRAP CLAMP TO HOLD SWITCH STABLE. DO NOT DISTORT SWITCH CASE.

SERIES A32

 $\cap$ 

 $\bigcirc$ 

STRAP CLAMP

 $\cap$ 

 $\cap$ 

 $\cap$ 

## **ROTOMATION REED SWITCH - OPTION G**

